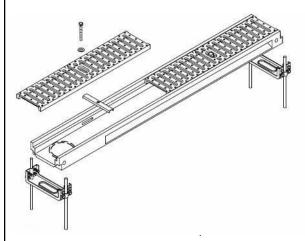
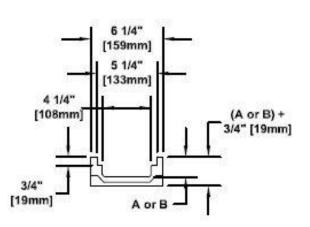
1-877-903-7246

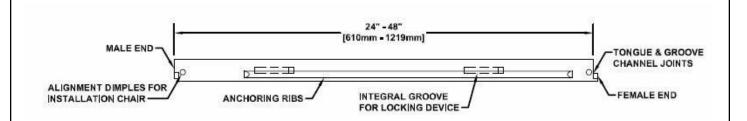


www.trenchdrainsupply.com

Number	Series	TPC500	
DP0500	Channel		
D1 0200	Polycast 500		
	•		







~ C	hanne l Number	Welght (LBS.)	Inlet Dlm 'A'	Outlet Dlm 'B'
50	00 w/ 4" Bottom Drill Out (Non-Sloped)	25	1-3/4	1-3/4
50	00H w/ 4" Bottom Drill Out (Non-Sloped 24")	12	1-3/4	1-3/4

Manufacturer



Specification

POLYCAST 500 SERIES SHALLOW NON -SLOPED TRENCH DRAIN SYSTEM S A NON-SLOPING TRENCH DRAIN WITH 6 1/4+WIDE X A NOMINAL 48+LONG POLYESTER POLYMER CONCRETE CHANNELS WITH TONGUE AND GROOVE CONNECTIONS. CHANNEL WILL BE SUPPLIED WITH DRILL OUTS FOR 4+BOTTOM OUTLET. INSTALLATION CHAIRS RECOMENDED FOR INSTALLATION.

DISCLAIMER - The customer and the customer architects, engineers, consultants, and other professionals are completely responsible for the selection installation and maintenance of any product purchased from Trench Drain Supply and/or its manufacturers. TRENCH DRAIN SUPPLY MAKES NO WARRANTY, EXPRESS OR IMPLIED, AS TO THE SUITABILITY, DESIGN, MERCHANTIBILITY, OR FITNESS OF THE PRODUCT FOR CUSTOMERS APPLICATION. The drawing and information provided remain the property and copyright of the manufacturer listed. The manufacturer reserves the right to modify specification without notice.